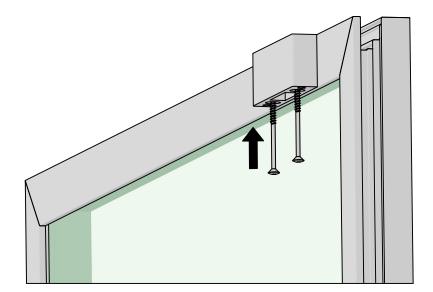
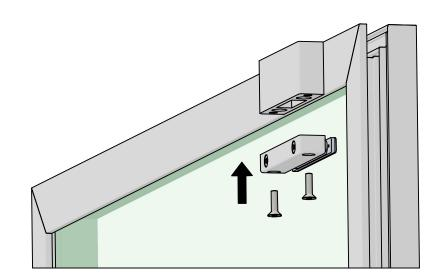
1. Attach Edge adapter with screws to ceiling.



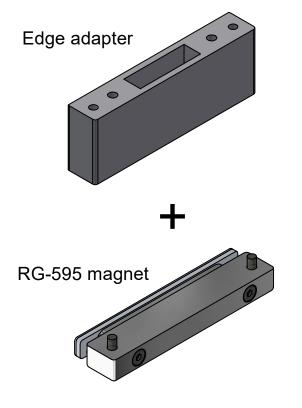
- **2.** Attach RG-595 magnet to Edge adapter.
- **3.** Attach magnet plate to glass door, in line with magnet, min.11mm from the glass edge.

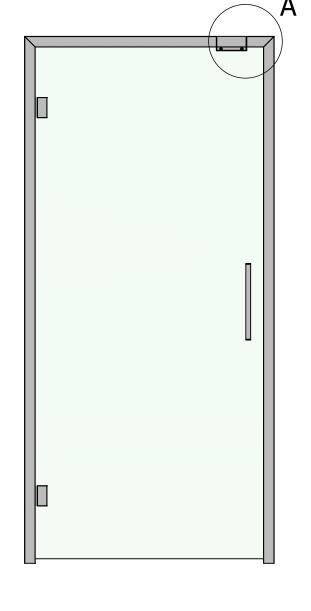
Important! follow tape instruction: application UHB from Sikab, the glass must be absolutely clean and tape has to rest before any force is applied.



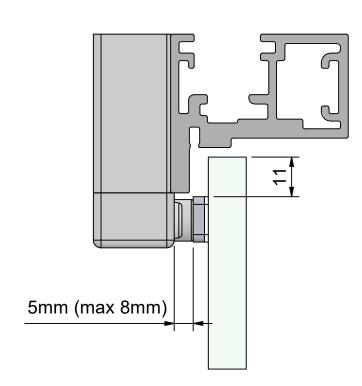
The magnetic holding force is by default ~35N. To change magnetic force adjust both screws equally; tighten the screws to reduce force and unscrew to increase.

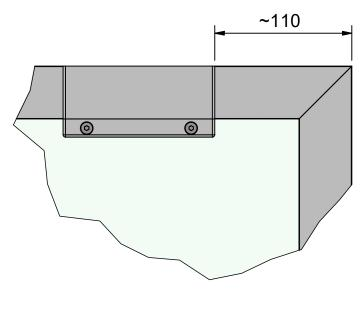
Note: do not exceed maximum dimension of 8mm.





Reference 10002956 - Magnet R&3595 ED







Date V1 231213/AC

Description Item no.

RG-595 Edge adapter 862552